The science of index investing

Key questions to ask your fund manager

Paul Jakubowski

Vanguard's European Head of Investments and Head of Global Bond Indexing



PURPOSE

Outline **some important questions** to ask your index fund manager Explore the **science of** To help you select an managing index funds index manager for your clients

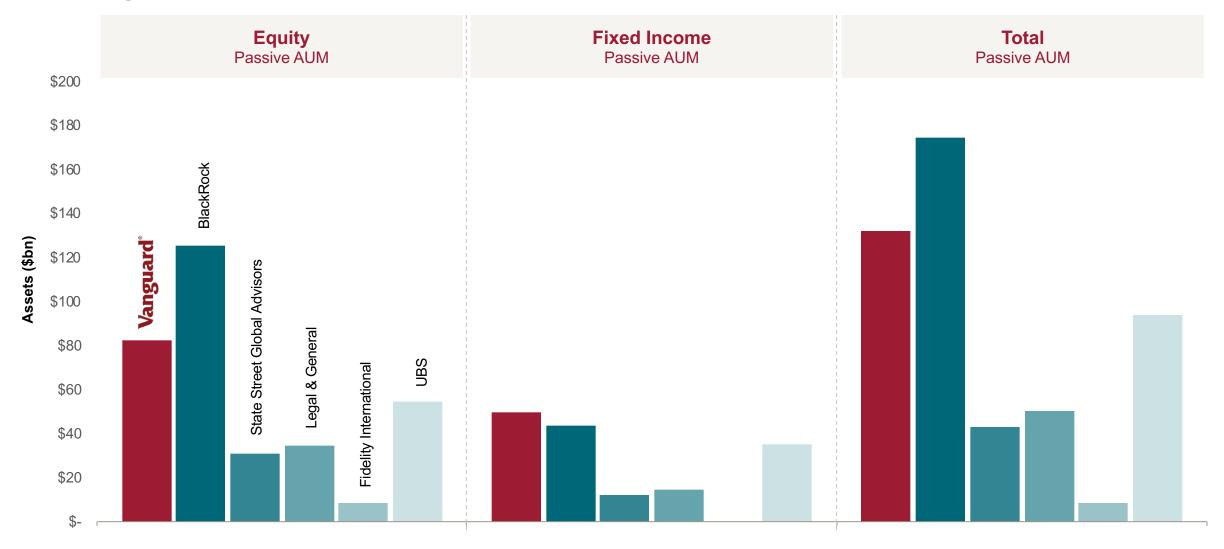
Vanguard's indexing credentials

Vanguard: global leader in indexing



Source: Vanguard as at 30 June 2019.

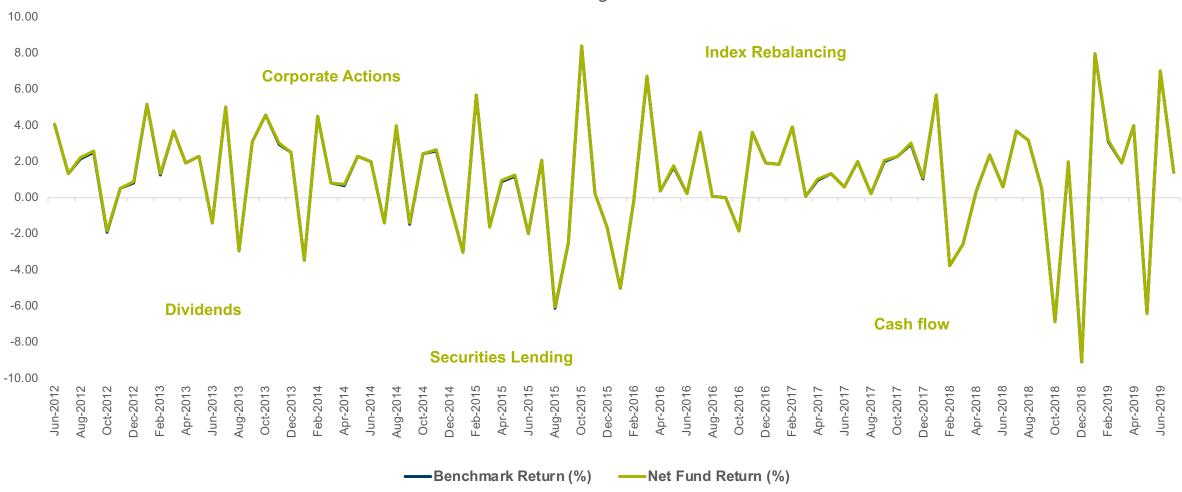
Vanguard European index assets vs competitors in Europe



The Science of Index Investing

Indexing is anything but passive

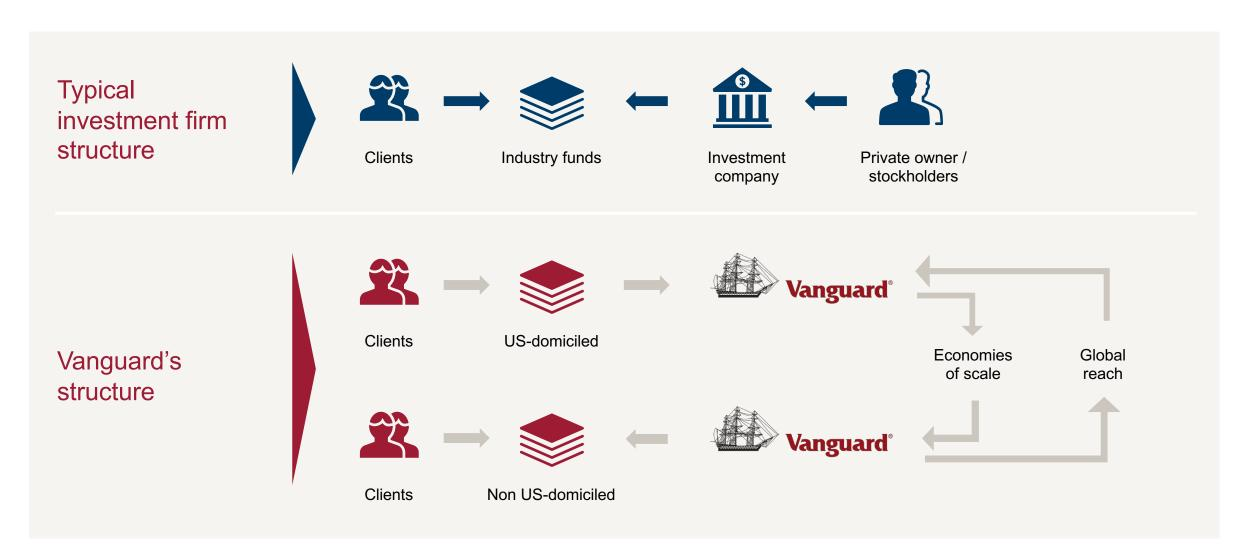




Key Questions for your Index Fund Manager

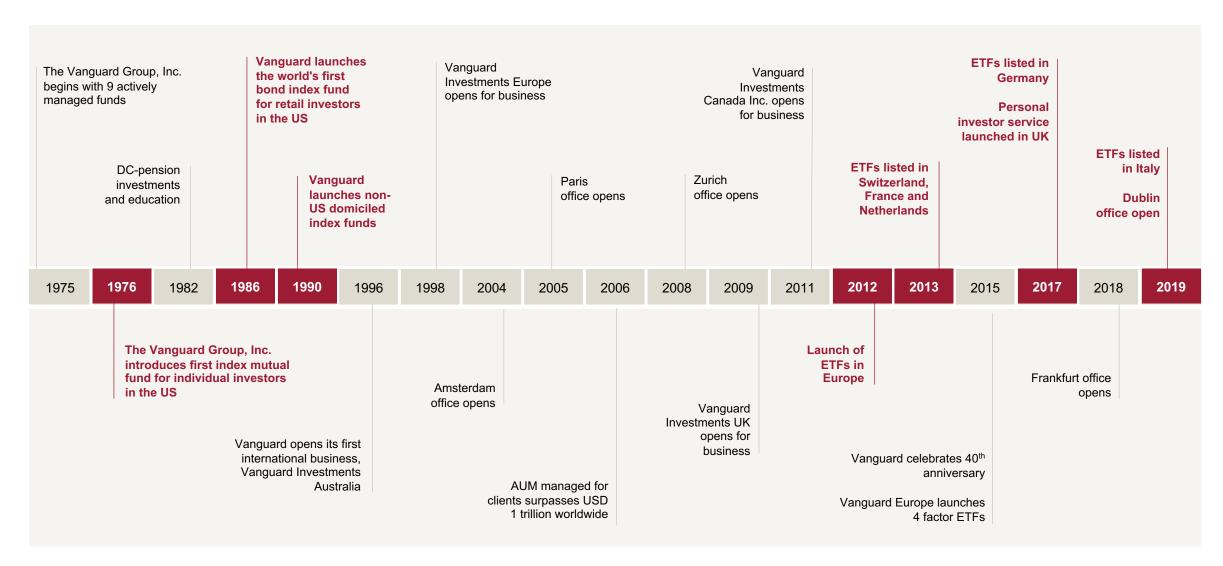
1. Are your fund manager's incentives aligned to your goals?

Structured to put clients first



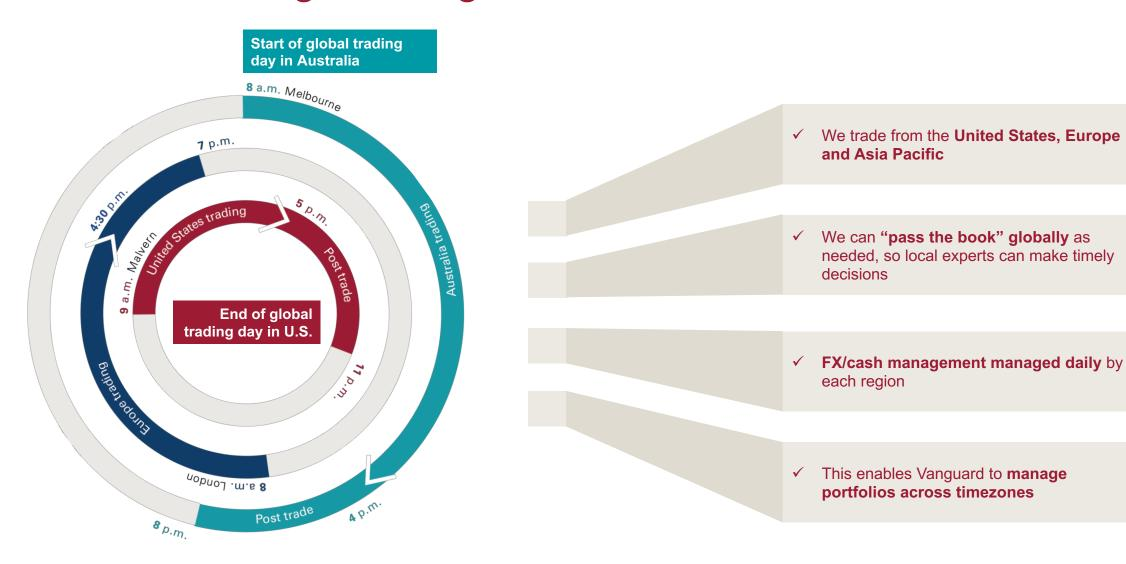
2. How committed to indexing is your fund manager?

History of indexing at Vanguard



3. Is your fund manager truly global?

24-hour trading coverage from three investment centres



4. How broad is your fund manager's expertise?

Vanguard's global fund footprint

US-based mutual funds and ETFs*

- Institutions in qualified jurisdictions and local retail
- Index and active

Ireland-domiciled UCITS portfolios and ETFs

- Institutions worldwide, ex-US
- · Index and active

Australian-domiciled pooled portfolios and ETFs*

- Local institutions and retail
- Index

UK-domiciled OEICs**

- Independent financial advisers
- Personal investors
- Index and active

Separately managed accounts

- Institutions worldwide, ex-US
- Index and customised index

Canadadomiciled ETFs*

- Local institutions and retail
- Index

Hong Kongdomiciled ETFs*

- Retail & intermediaries
- Index





417 funds worldwide

Source: Vanguard as at 30 June 2019.

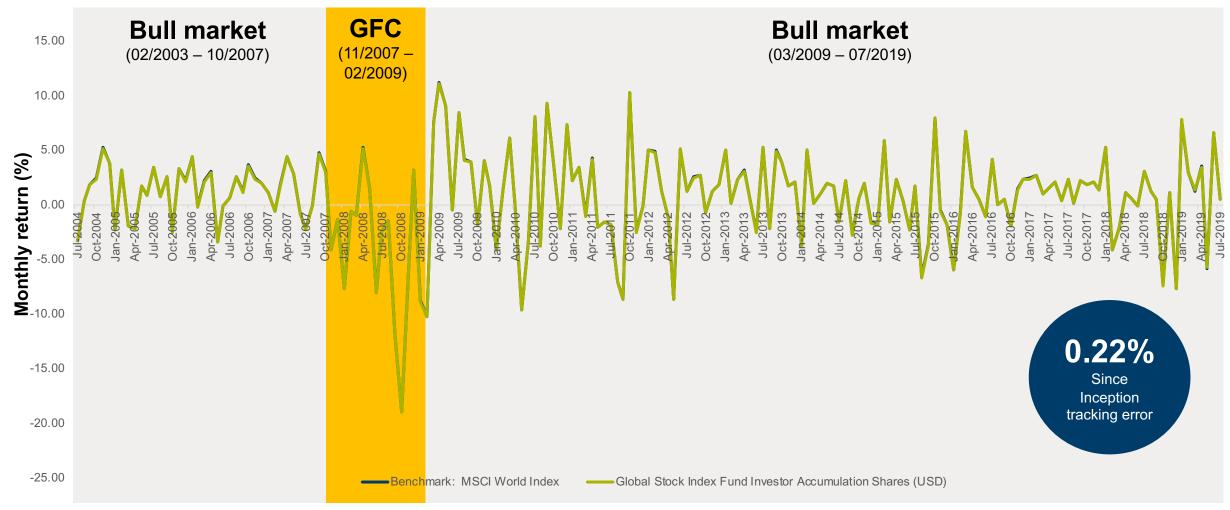
^{*} These products are not registered for public distribution in Europe.

^{**} These products are only available for public distribution in the UK.

5. How does your fund manager perform across market cycles?

How does your fund manager perform across market cycles?

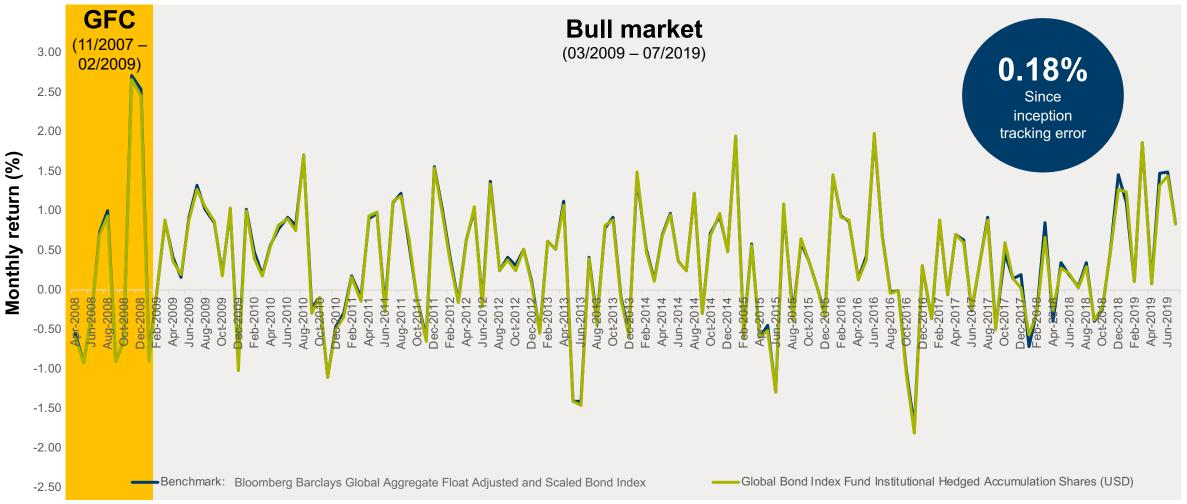
Vanguard Global Stock Index Fund vs MSCI World Index



why do we show a different time range than for the previous slide?

manager perform across market cycles?

Vanguard Global Bond Index Fund vs Global Aggregate Benchmark



6. How is risk management integrated into the investment process?

Our approach to risk management

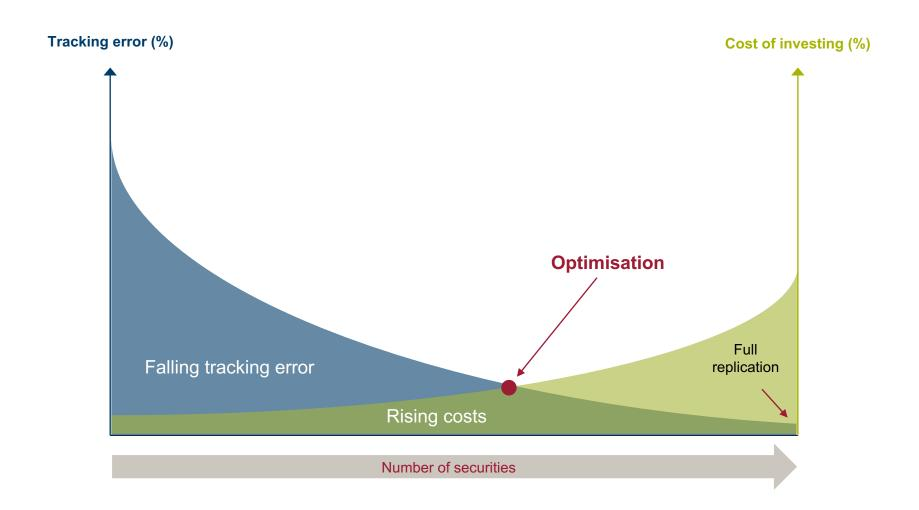
- 1. Daily risk monitoring, oversight and reporting
- 2. Leading edge analytical tools and reporting capabilities
 - ✓ Independent systems, data and models
- 3. An integrated part of the investment management process
 - ✓ Physically located on the trading floor
- 4. Significant involvement in **product development and portfolio construction**
 - ✓ End-to-end integration
- 5. Ongoing commitment to **team development**



A truly global approach

7. How does your fund manager think about replication?

Optimisation versus full replication



8. Does your fixed income indexing manager utilise a credit research team?

In fixed income, active decisions are crucial to effective index management



Fixed Income Indexing Team

39 people across 3 regions



Credit Research Team

50+ people across **3** regions



OBJECTIVE: MATCH THE KEY RISKS OF THE BENCHMARK

This does not involve buying every bond within the index —



VW had **46 bonds** in the Global Aggregate Bond Index

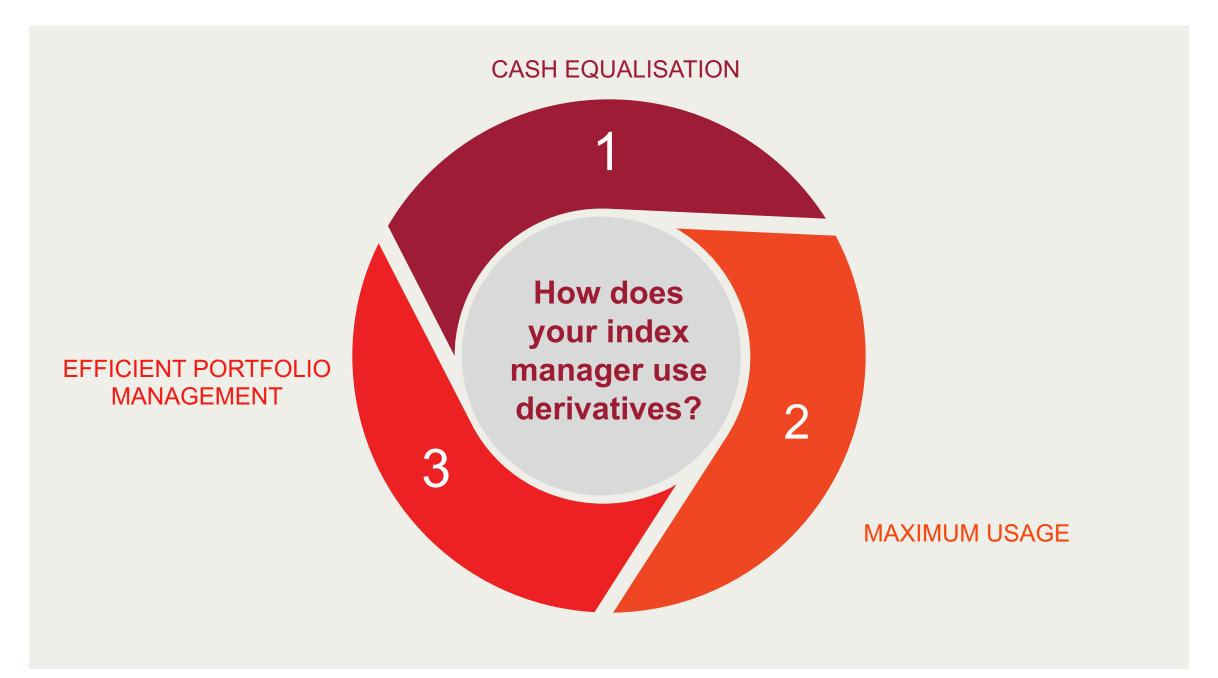


Vanguard Global Bond Index Fund owned 28 VW bonds

Our credit analyst team and PM/traders will evaluate:

- Corporate Fundamentals ✓ Liquidity ✓ Pricing/relative value
- ✓ Market expectation

9. Is your fund manager transparent about all the strategies they are using?





RISK MITIGATION

✓ Daily, weekly and monthly reporting

- Leverage Vanguard's tax and legal teams, as well as industry partners
- ✓ Ensure we are up to date on the evolving regulatory and tax environment



✓ The Credit Research team approves only the highest quality borrowing brokers, and their corresponding credit limits.

- Strict operational guidelines and policies
- Strong management oversight

- ✓ Conservative collateral schedule
- Reinvestment risk is mitigated by accepting **non-cash collateral**
- ✓ Require 105% collateral for all loans

10. How has your fund manager invested in new technologies?

Vanguard continually invests in new technologies to drive trading efficiencies

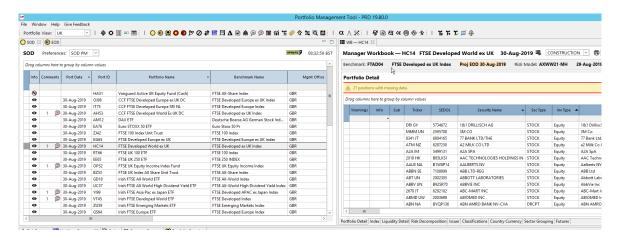
SLATE Internally Developed Fixed Income Risk Tool



- ✓ Flexible analytics
- √ Centralized management
- ✓ Process efficiency and automation of trades

GEMINI Internally Developed Equity PM Tool (1)


- ✓ Enhanced Risk Framework
- ✓ Global consistency
- ✓ Scalable platform to manage increasingly complex portfolios



11. How influential is your index manager in the industry?

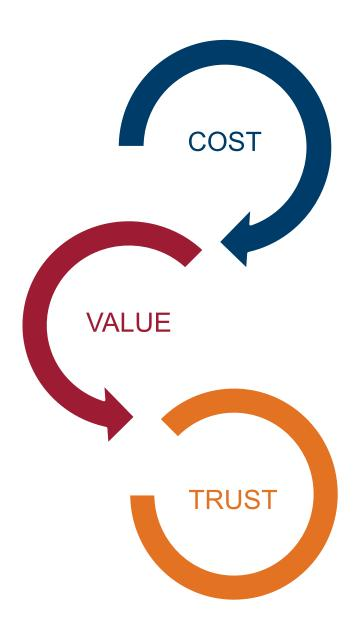
Is it for the good of ALL Investors?

Industry Leadership



Engaging to provide better outcomes for clients around the world

Summary



Is index investment actively hurting the investment ecosystem?

Q&A

Paul Jakubowski

Vanguard's European Head of Investments and Head of Global Bond Indexing

Ben Burton

Business Development Manager



PURPOSE

1

Explore **passive investments efficacy**within capital markets

Ascertain if active management can still be successful

2

3

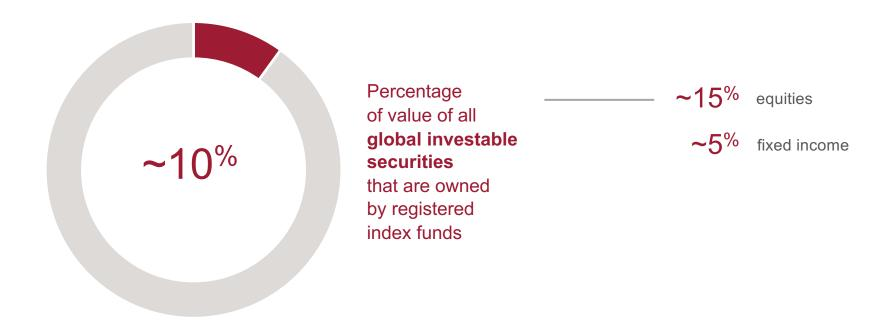
Discuss the validity of claims that indexing has an adverse impact on capital markets

How popular is indexing?

Indexing is a small part of the global market



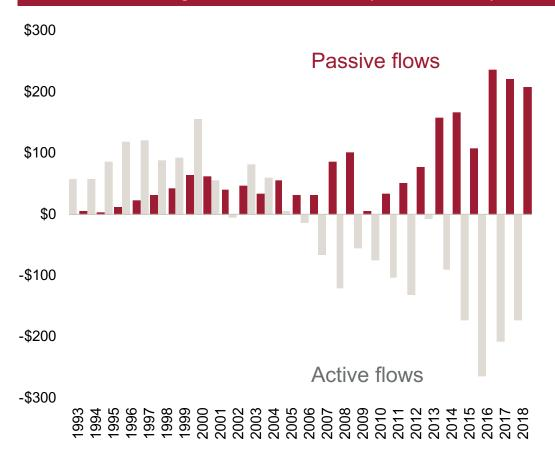
Percentage of total ~40% equity funds registered fund assets in index strategies ~20% bond funds



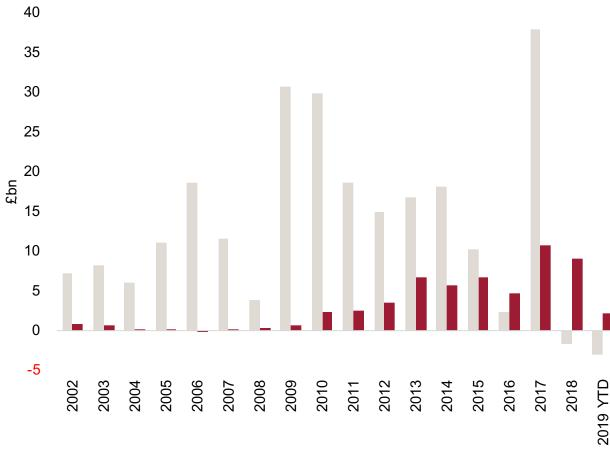
Notes: All data are as of December 31, 2018. Global registered fund assets are represented by Morningstar, excluding funds of funds, feeder funds, and money market funds. Global equity fund market share is represented by Morningstar global broad category group equity mutual funds and ETFs. Global equity market-cap is represented by the FTSE Global All Cap index. Global fixed income market-cap is represented by the Bloomberg Barclays Multiverse Index. Global fixed income fund market share is represented by Morningstar global broad category group fixed income mutual funds and ETFs. Ownership share of outstanding securities is best estimate based on available data. Source: Vanguard calculations, based on data from Morningstar, Inc., and Factset.

The rise of index investing

Net flows of US equity mutual funds and ETFs, 1993 through December 2018 (USD billions)



Net retail fund sales in the UK (GBP billions)

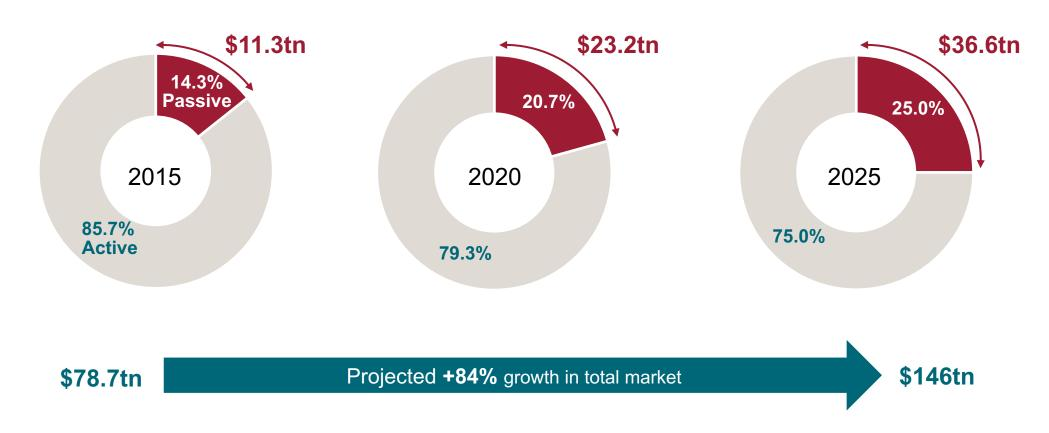


Source: Morningstar, Inc. Data as of 31 December 2018.

Source: Morningstar, Inc. Data as of 31 December 2018.

"You don't need to be a weatherman to know which way the wind is blowing" – Bob Dylan

Passive expected to triple in assets

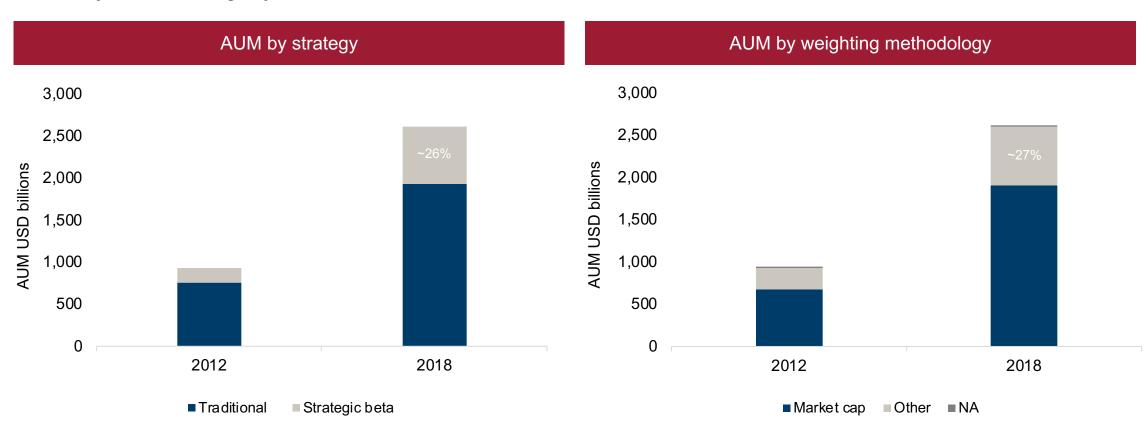


Can indexing get too big?

Is all index investing truly indexing?

Some index assets are in fact active

AUM by ETF category

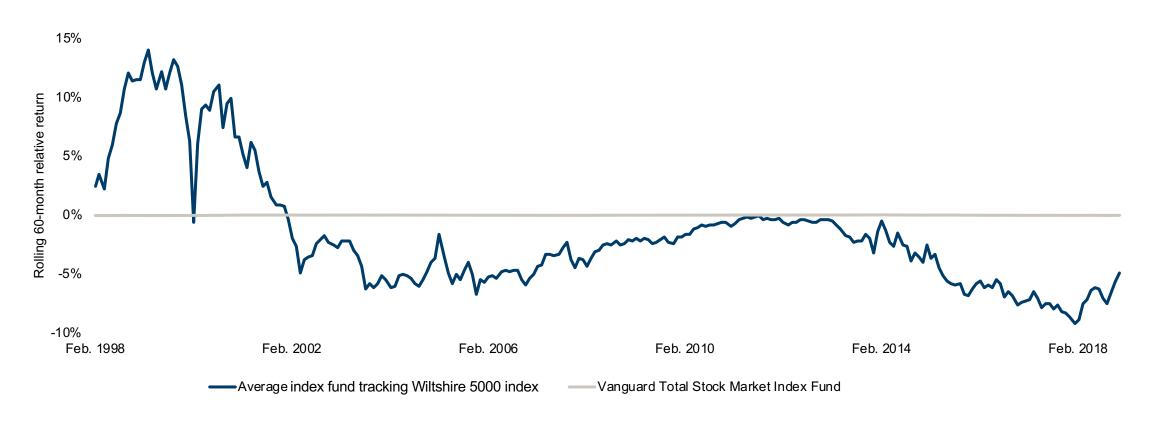


Note: Data represent equity ETFs available for sales in the US. Strategic beta funds are those that fall into the Morningstar strategic beta category. 'Traditional' are all other ETFs. 'Other' refers to all funds not weighted by Market Cap (apart from where no weighting methodology is available). 'NA' refers to funds where no weighting methodology is available.

Data as of December 31 2012 and December 31 2018. Source: Vanguard calculations, based on data from Morningstar, Inc.

Index fund investors haven't necessarily tracked the market

Investors use index funds, but build active portfolios



Past performance is not a reliable indicator of future results.

Notes: Average index fund includes U.S.-domiciled index mutual funds and ETFs in the U.S. equity and sector equity categories, and its returns are asset-weighted. Average index fund returns and Vanguard Total Stock Market Index Fund returns are relative to a total market index represented by the Wilshire 5000 Index. Data are from 1998 to 2018. Source: Vanguard calculations, based on data from Morningstar, Inc.

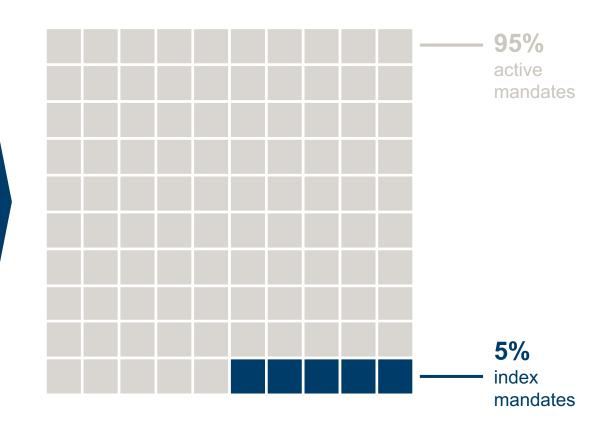
Are there areas of the market or market conditions that do not suit index mandates?

Does indexing make price discovery more challenging for active managers?

Indexing accounts for just a fraction of trading activity

Price discovery is driven by active participants

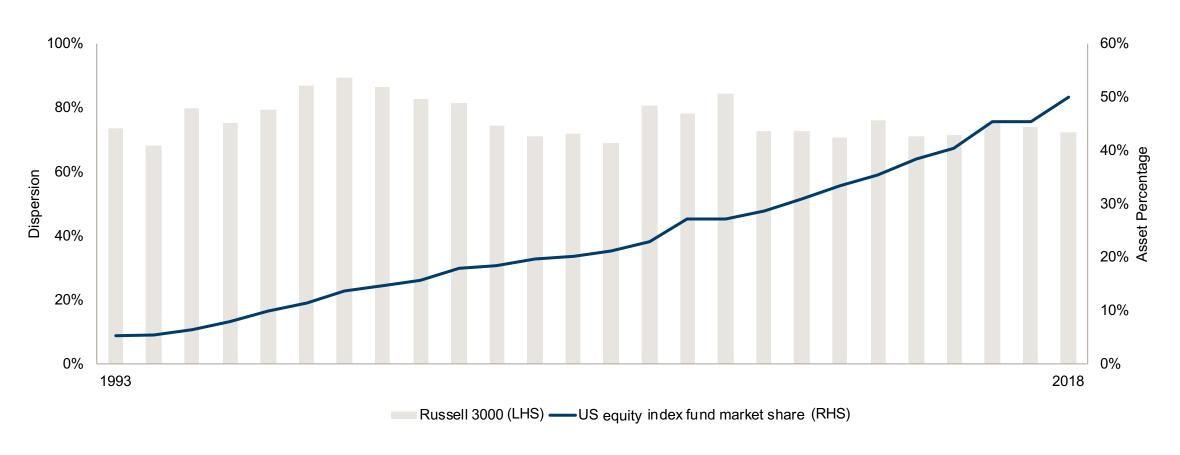
Portfolio management activity of index strategies makes up a minimal amount of trading volume on US exchanges



Sources: Vanguard and Bloomberg.

Indexing's growth and price dispersion: no connection found

No more, no less challenging for active



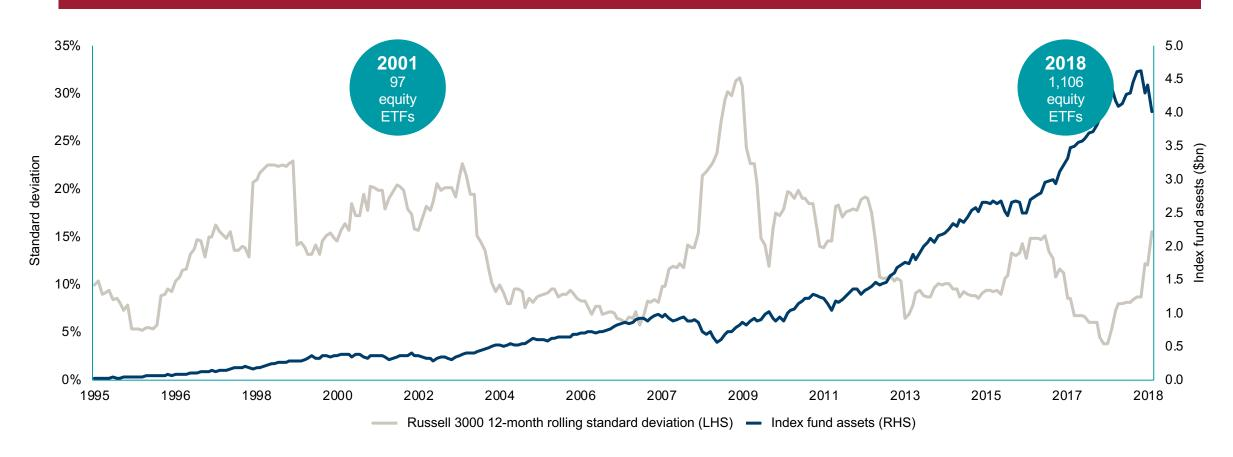
Note: Dispersion is defined as the percentage of stocks in the Russell 3000 Index that have either outperformed or underperformed the index by at least 10 percentage points. Index fund asset percentage is the percentage of assets in U.S.-domiciled equity funds invested in index funds. Sector funds are included.

Source: Vanguard calculations, using data provided by FactSet and Morningstar, Inc as at 31 December 2018.

Does indexing cause greater market volatility?

Indexing's growth and market volatility: no connection found

Passive asset percentage and market volatility




Past performance is no guarantee of future results.

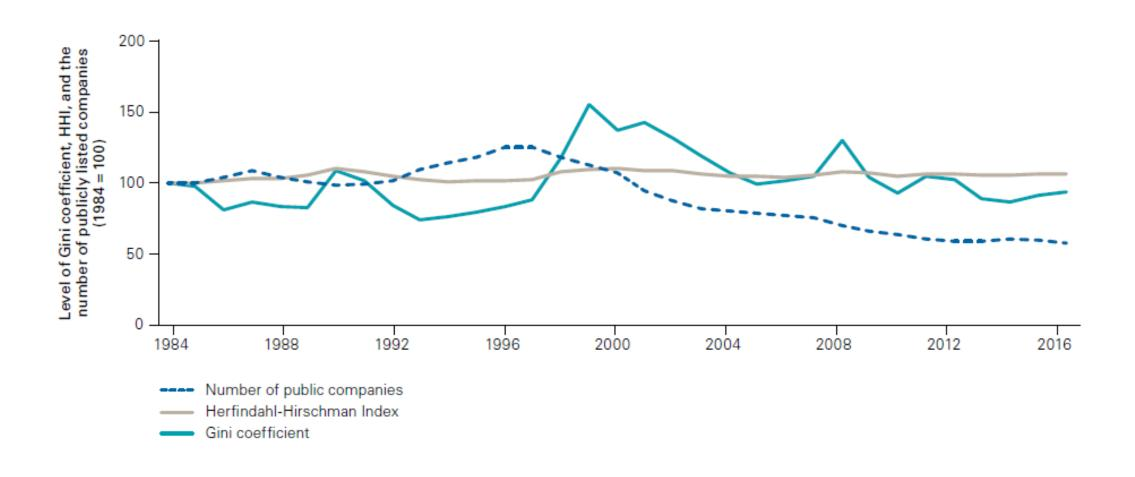
Notes: Passive market share is the percent of assets in US-domiciled US equity funds invested in index funds. Sector funds are included. Source: Vanguard calculations, using data from FactSet and Morningstar, Inc as at 31 December 2018.

Proportional ownership of individual stocks is misunderstood

Larger companies actually have lower index fund ownership



Degree of concentration of public equities in the investible market has no noticeable trend



Does indexing expand capital markets?

Summary

Many passive investments are

used with active strategies

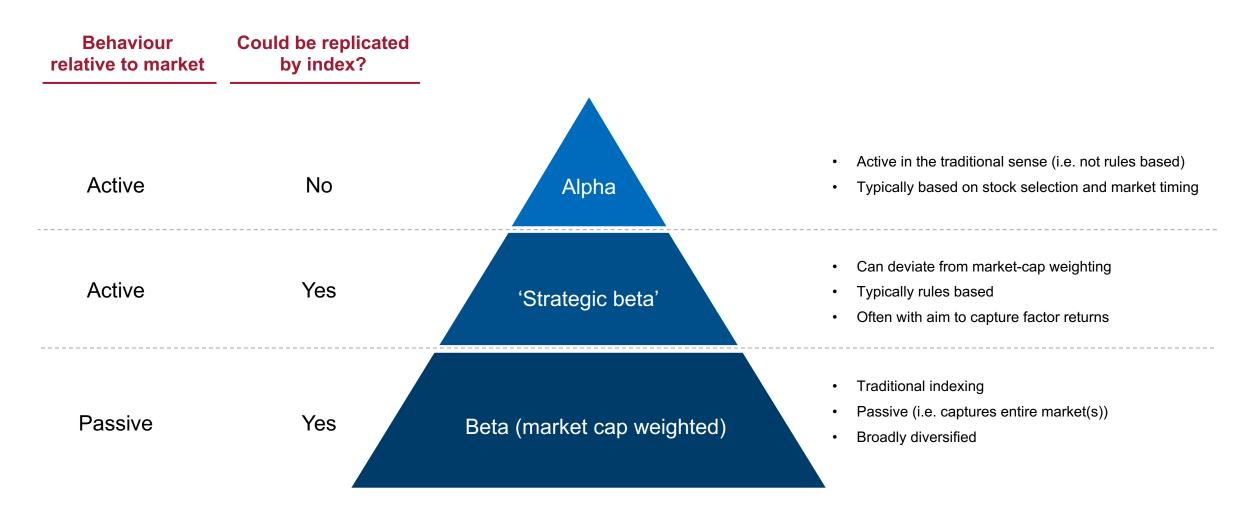
Indexing has not had an adverse effect on capital markets

There is still a place for active management

Appendix

Defining indexing

Source of returns: stylised representation

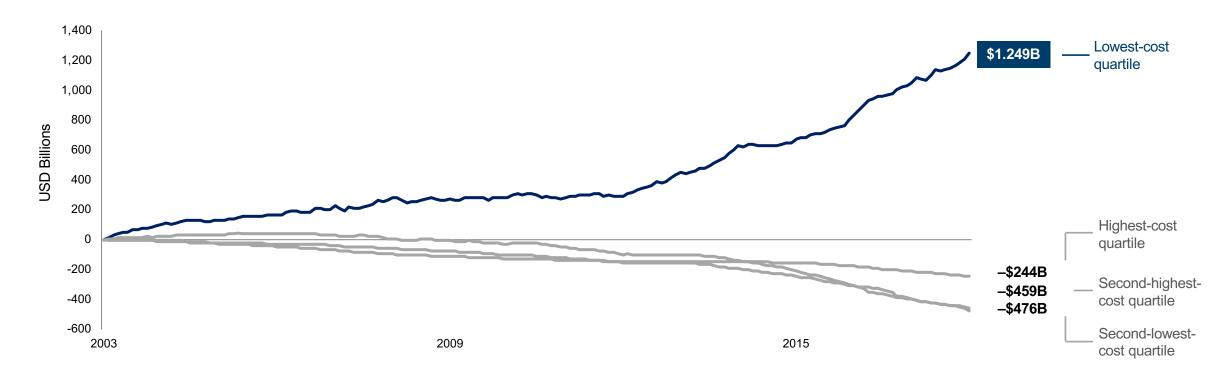


Advocating for indexing

Investors recognise the benefits of low costs

High-cost funds are under pressure

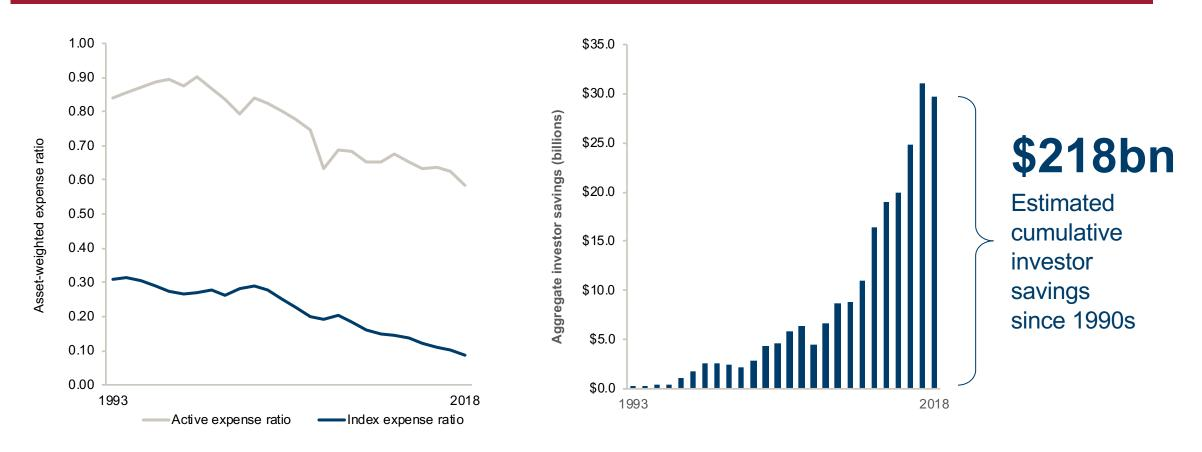
Cumulative equity fund net cash flows by cost quartiles



Notes: Expense-ratio quartiles were calculated annually. Equity funds represented by Morningstar U.S. equity category. Each quartile represents asset-weighted average expense ratios, determined by multiplying annual expense ratios by year-end assets under management and dividing by the aggregate assets in each quartile. Data are as of December 31, 2018. Source: Vanguard calculations, based on data from Morningstar, Inc.

Indexing has helped investors to keep more of their money

In aggregate, indexing has driven down the cost of investing



Notes: In this hypothetical example, data assumes index investors would have invested in active funds had index funds not existed. Data reflects the difference between the cumulative expense ratio fees paid by investors owning open-end funds versus what they would have paid if index funds did not exist. Investor savings are calculated as: (asset-weighted expense ratio of actively managed funds x industry assets) – (industry asset-weighted expense ratio x industry assets).

Source: Vanguard calculations, based on data from Morningstar, Inc. as at 31 December 2018.

Investment risk information

The value of investments, and the income from them, may fall or rise and investors may get back less than they invested. Past performance is not a reliable indicator of future results.

Important information

This document is directed at professional investors and should not be distributed to, or relied upon by retail investors.

The material contained in this document is not to be regarded as an offer to buy or sell or the solicitation of any offer to buy or sell securities in any jurisdiction where such an offer or solicitation is against the law, or to anyone to whom it is unlawful to make such an offer or solicitation, or if the person making the offer or solicitation is not qualified to do so. The information on this document does not constitute legal, tax, or investment advice. You must not, therefore, rely on the content of this document when making any investment decisions.

The opinions expressed in this presentation are those of individual speakers and may not be representative of Vanguard Asset Management, Limited

Issued by Vanguard Asset Management, Limited which is authorised and regulated in the UK by the Financial Conduct Authority.

© 2019 Vanguard Asset Management, Limited. All rights reserved.

Investment risk information

The value of investments, and the income from them, may fall or rise and investors may get back less than they invested.

Past performance is not a reliable indicator of future results.

Some funds invest in emerging markets which can be more volatile than more established markets. As a result the value of your investment may rise or fall.

Investments in smaller companies may be more volatile than investments in well-established blue chip companies.

Some funds invest in securities which are denominated in different currencies. Movements in currency exchange rates can affect the return of investments. These performance figures are calculated in US dollars and the return may increase or decrease as a result of currency fluctuations.

Funds may invest in financial derivative instruments that could increase or reduce exposure to underlying assets and result in greater fluctuations of the fund's Net Asset Value. Some derivatives give rise to increased potential for loss where the fund's counterparty defaults in meeting its payment obligations.

ETF shares can be bought or sold only through a broker. Investing in ETFs entails stockbroker commission and a bid- offer spread which should be considered fully before investing.

Reference in this document to specific securities should not be construed as a recommendation to buy or sell these securities, but is included for the purposes of illustration only.

Funds investing in fixed interest securities carry the risk of default on repayment and erosion of the capital value of your investment and the level of income may fluctuate. Movements in interest rates are likely to affect the capital value of fixed interest securities. Corporate bonds may provide higher yields but as such may carry greater credit risk increasing the risk of default on repayment and erosion of the capital value of your investment. The level of income may fluctuate and movements in interest rates are likely to affect the capital value of bonds.

Important information

This document is directed at professional investors and should not be distributed to, or relied upon by retail investors.

The material contained in this document is not to be regarded as an offer to buy or sell or the solicitation of any offer to buy or sell securities in any jurisdiction where such an offer or solicitation is against the law, or to anyone to whom it is unlawful to make such an offer or solicitation, or if the person making the offer or solicitation is not qualified to do so. The information in this document is general in nature and does not constitute legal, tax, or investment advice. Potential investors are urged to consult their professional advisers on the implications of making an investment in, holding or disposing of [units/shares] of, and the receipt of distribution from any investment.

The opinions expressed in this presentation are those of individual speakers and may not be representative of Vanguard Asset Management, Limited.

Vanguard Investment Series plc and Vanguard Funds plc have been authorised by the Central Bank of Ireland as a UCITS and have been registered for public distribution in certain EU countries. Prospective investors are referred to the Funds' prospectus for further information. Prospective investors are also urged to consult their own professional advisors on the implications of making an investment in, and holding or disposing shares of the Funds and the receipt of distributions with respect to such shares under the law of the countries in which they are liable to taxation.

The Manager of Vanguard Investment Series plc and Vanguard Funds plc is Vanguard Group (Ireland) Limited. Vanguard Asset Management, Limited is a distributor of Vanguard Investment Series plc and Vanguard Funds plc.

For further information on the fund's investment policy, please refer to the Key Investor Information Document ("KIID"). The KIIDs for these funds are available in local languages, alongside the prospectus via Vanguard's website https://global.vanguard.com/.

Important information

The S&P 500 Index is a product of S&P Dow Jones Indices LLC ("SPDJI"), as have been licensed for use by Vanguard. Standard & Poor's® and S&P® are registered trademarks of Standard & Poor's Financial Services LLC ("S&P"); Dow Jones® is a registered trademark of Dow Jones Trademark Holdings LLC ("Dow Jones"); S&P® and S&P 500® are trademarks of S&P; and these trademarks have been licensed for use by SPDJI and sublicensed for certain purposes by Vanguard. The Vanguard S&P 500 UCITS ETF is not sponsored, endorsed, sold or promoted by SPDJI, Dow Jones, S&P, or their respective affiliates and none of such parties make any representation regarding the advisability of investing in such product(s) nor do they have any liability for any errors, omissions, or interruptions of the S&P 500 Index.

BLOOMBERG® is a trademark and service mark of Bloomberg Finance L.P. BARCLAYS® is a trademark and service mark of Barclays Bank Plc, used under license. Bloomberg Finance L.P. and its affiliates, including Bloomberg Index Services Limited ("BISL") (collectively, "Bloomberg"), or Bloomberg's licensors own all proprietary rights in the Bloomberg Barclays Indices.

The products are not sponsored, endorsed, issued, sold or promoted by "Bloomberg or Barclays". Bloomberg and Barclays make no representation or warranty, express or implied, to the owners or purchasers of the products or any member of the public regarding the advisability of investing in securities generally or in the products particularly or the ability of the Bloomberg Barclays Indices to track general bond market performance. Neither Bloomberg nor Barclays has passed on the legality or suitability of the products with respect to any person or entity. Bloomberg's only relationship to Vanguard and the products are the licensing of the Bloomberg Barclays Indices which are determined, composed and calculated by BISL without regard to Vanguard or the products or any owners or purchasers of the products. Bloomberg has no obligation to take the needs of the products or the owners of the products into consideration in determining, composing or calculating the Bloomberg Barclays Indices. Neither Bloomberg nor Barclays is responsible for and has not participated in the determination of the timing of, prices at, or quantities of the products to be issued. Neither Bloomberg nor Barclays has any obligation or liability in connection with the administration, marketing or trading of the products.

Issued by Vanguard Asset Management, Limited which is authorised and regulated in the UK by the Financial Conduct Authority.

© 2019 Vanguard Asset Management, Limited. All rights reserved.